# 2018 Pueblo Economic Outlook and Industry Analysis

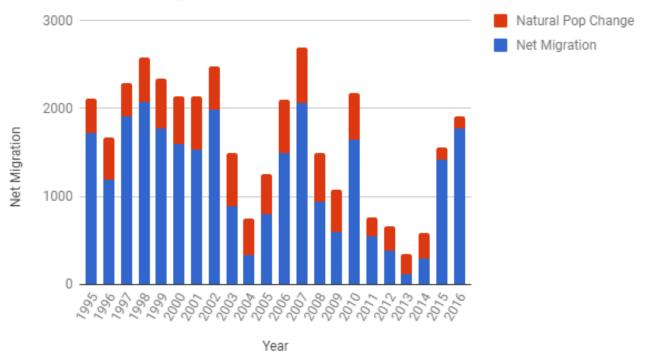
DR. MIKE WAKEFIELD, PROFESSOR OF MANAGEMENT AND HEALY CENTER DIRECTOR, CSU PUEBLO DR. BRUCE RAYMOND, DEAN, HASAN SCHOOL OF BUSINESS, CSU PUEBLO JOEY GAVATO, SENIOR HEALY FELLOW, CSU PUEBLO DILLON MARTIN, SENIOR HEALY FELLOW, CSU PUEBLO AMBER VAUGHT, SENIOR HEALY FELLOW, CSU PUEBLO





## Population Changes as of 2016

#### Net Population Change in Pueblo County







## Employment as of 2018

#### **Unemployment Rates**

Colorado V.S. Pueblo 12% Colorado Pueblo 10% 8% 4% 2% 2009 2012 2013 2014 2015 2016 2017



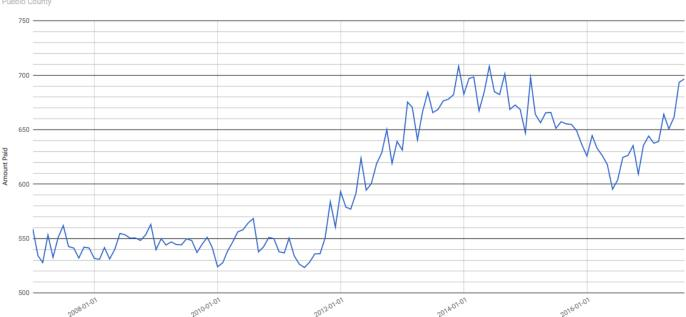


Year

## Personal Weekly Earnings

#### Average Weekly Earnings

Pueblo County



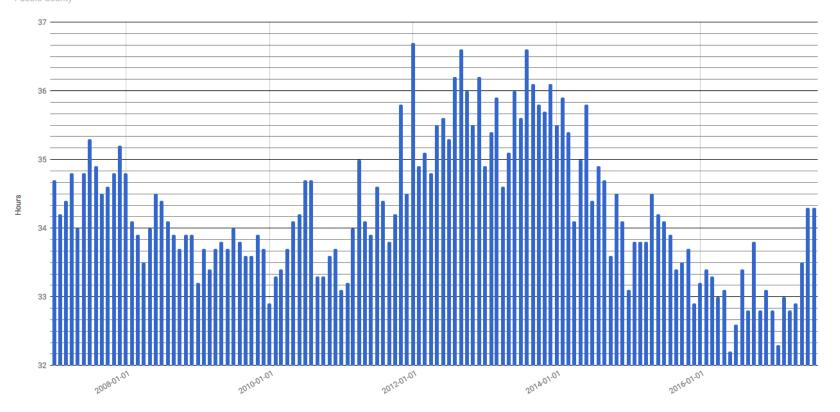




#### Hours Worked Per Week

## Average Hours Worked









## **Medicaid Recipients**

#### **Population Receiving Medicaid**

- Pueblo County = 41-44%
- Fremont County = 28%
- El Paso County = 26%

75% of recipients work (30% of Pueblo County population)

- but qualify for Medicaid due to low income





## Leading Metro Areas for Economic Growth

City	2016 Rank (Out of 394)	2017 Rank (Out of 394)	2018 Rank (Out of 394)
Denver	8	27	10
Greeley	58	238	125
Boulder	49	66	13
Ft. Collins-Loveland	11	5	19
Colorado Springs	131	118	79
Pueblo	209	292	282
Grand Junction	229	356	351





## Workforce Rankings for Pueblo

Category	2015 Ranking (of 379)	2016 Ranking (of 394)	2017 Ranking (of 394)
Manufacturing & Goods as a % of Population	272	186	326
Wage Growth	224	316	308
Employment Growth as a % of Population	200	234	250
Prime Workforce Indicators Ranking	136	237	282
Economic Strength Indicators Ranking	238	202	284





## Comparison of % BA in Population to Median Income

Community	% Bachelor's or Higher	Median Household Income
State of Colorado	38.7	\$65,685
Colorado Springs	37.8	\$60,308
Grand Junction	30.9	\$46,016
Greeley	25.6	\$50,483
Pueblo	18.8	\$35,770
Canon City	19.4	\$40,597
Lamar	14.6	\$35,177

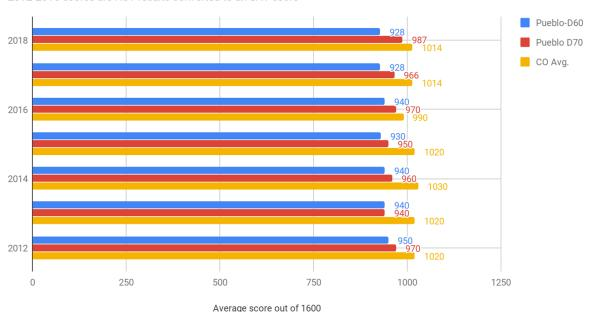




# SAT Test Scores District vs. State as of 2018

#### **SAT Scores**

2012-2016 scores are ACT results converted to an SAT score

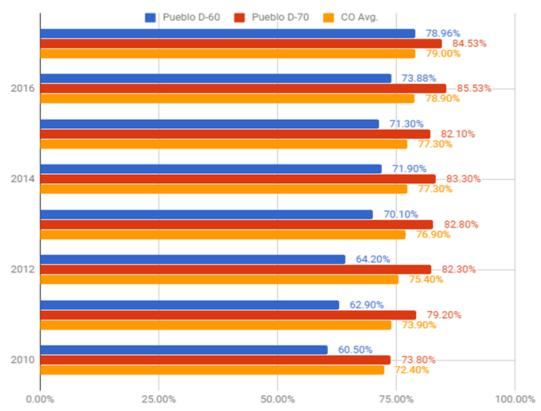






Source: State of Colorado

## Graduation Rates as of 2018

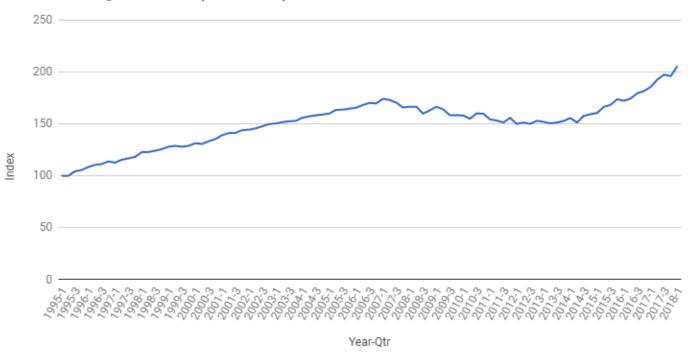






## Housing as of first quarter 2018

#### Pueblo Housing Price Index (1995 = 100)

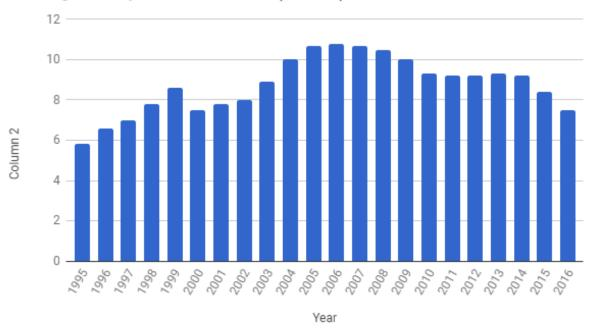






## Housing as of 2016

#### Housing Vacancy Rate in Pueblo CO (Percent)

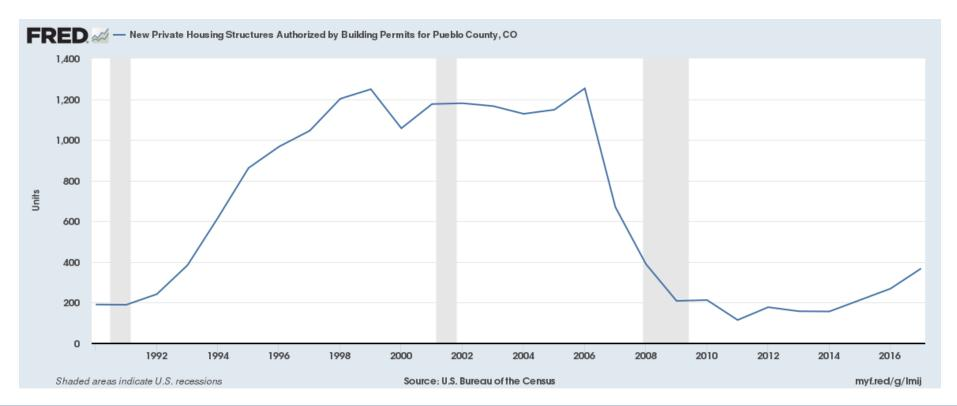






Source: Department of Local Affairs

## Building Permits as of 2017



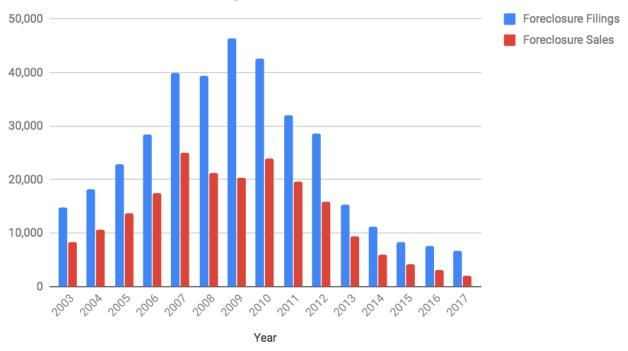




Source: FRED

## **Foreclosure Rates**

#### Colorado Foreclosure Filings and Foreclosure Sales







## **Cost of Living**

#### **Cost of Living Index Comparison**

- Pueblo = 85
- Average = 100
- Denver = 128

Denver CLI is 50% greater than Pueblo; housing is 181% greater

Average price of single family home

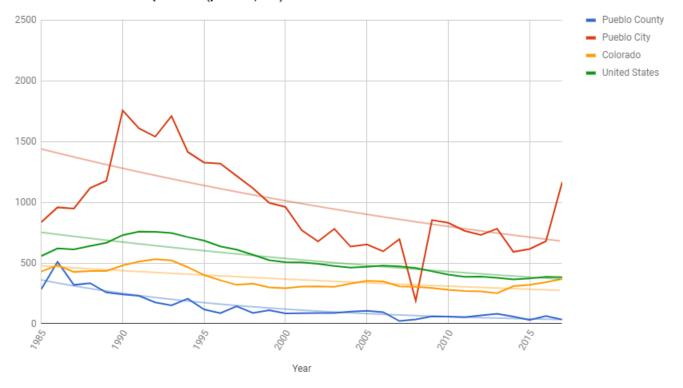
- Denver = \$540,624
- Pueblo = \$190,00





## Arrest Rates by Violent Crime

#### Violent Crime Rate Comparisons (per 100,000)







## Police Officers per Capita as of 2016

#### Police Officer Employment

Per 10,000 Population 2015 2016 30 25 Personnel Grand Pueblo. Greeley, Colorado Fort Collins, Denver, Colorado Junction. Colorado Colorado Springs, Colorado Colorado Colorado

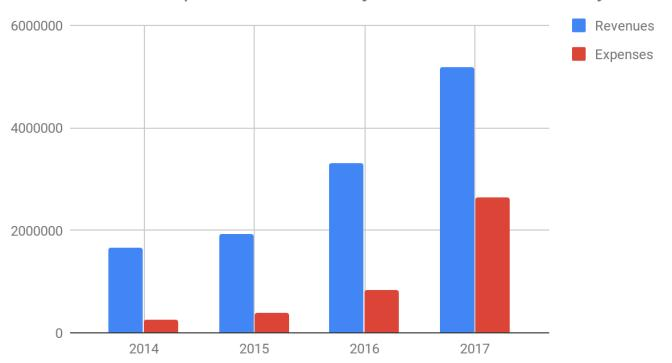






## **Cannabis Taxes**

Revenues and Expenses from Marijuana for Pueblo County

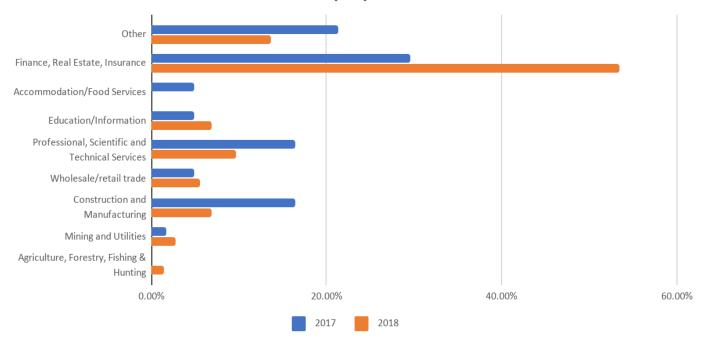






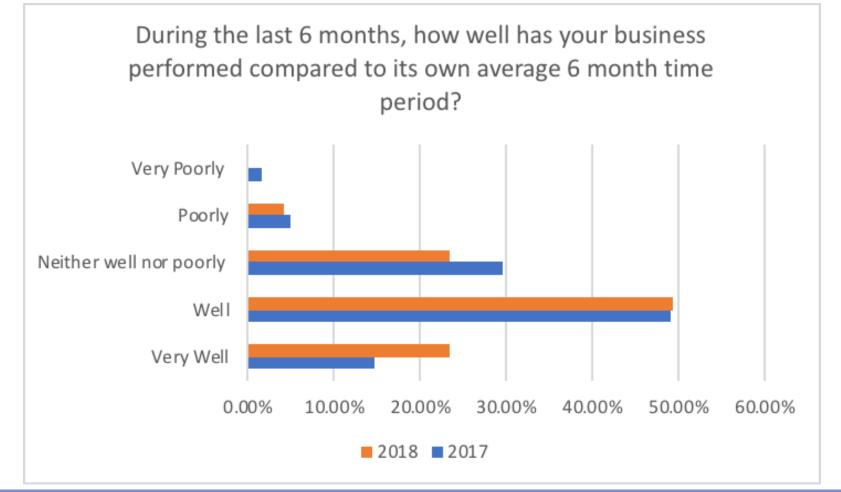
## 2018 Sentiment Survey Data Results

#### In what industry is your business?





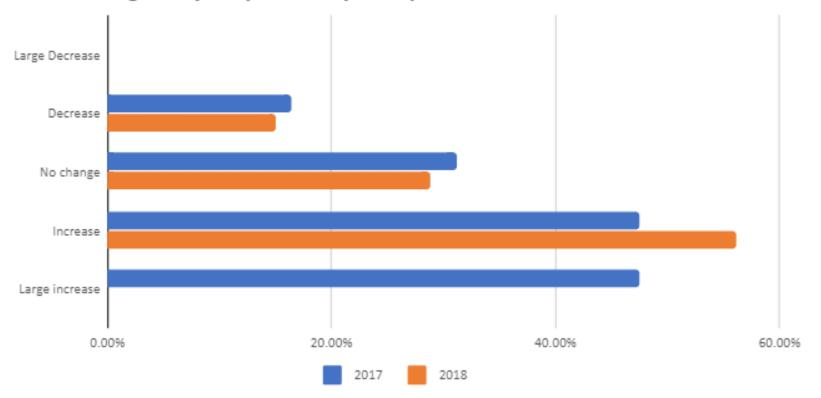








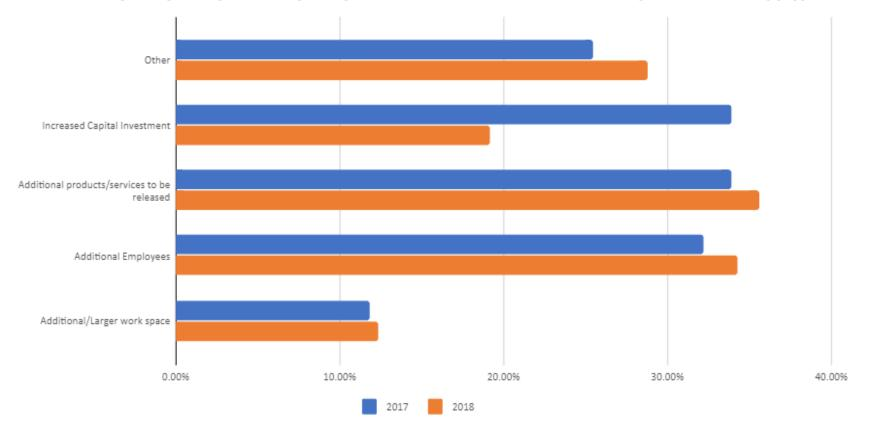
#### What changes in your profit do you expect to occur in the next 6 months?







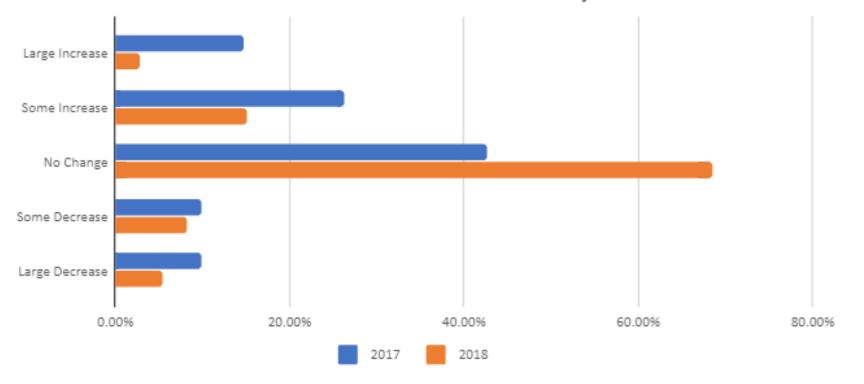
#### In what ways do you expect to expand your business in the next 6 months? (Check all that apply)







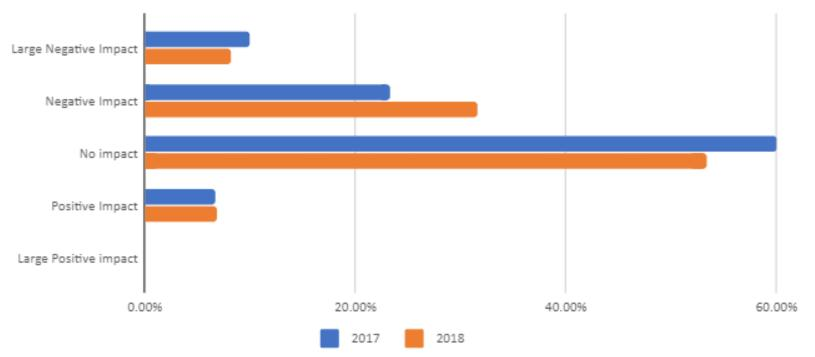
# Have you seen a change in your employer contribution to employee health insurance benefits in the last year?







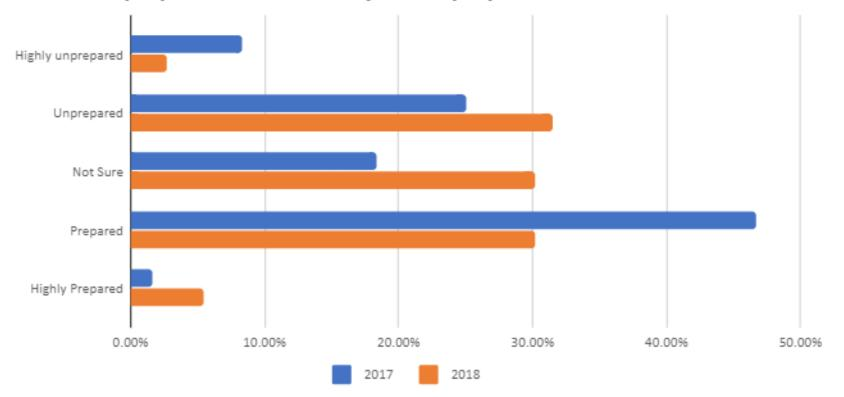
## How has the increase in Colorado's Minimum Wage affected profitability of your business?







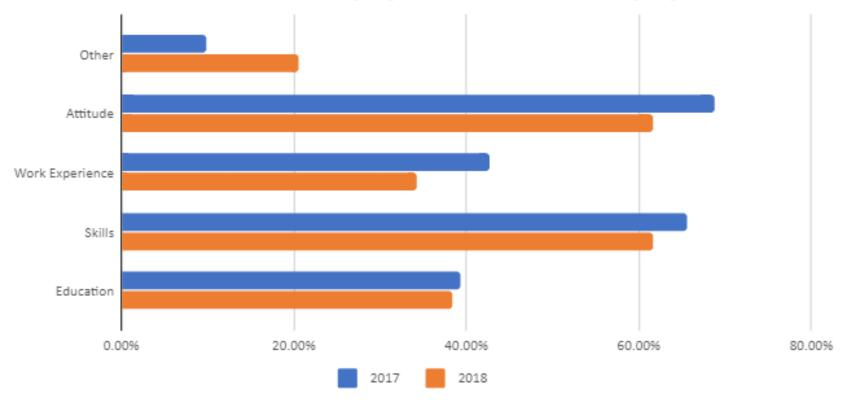
#### How prepared for work are your employees at the time of hire?







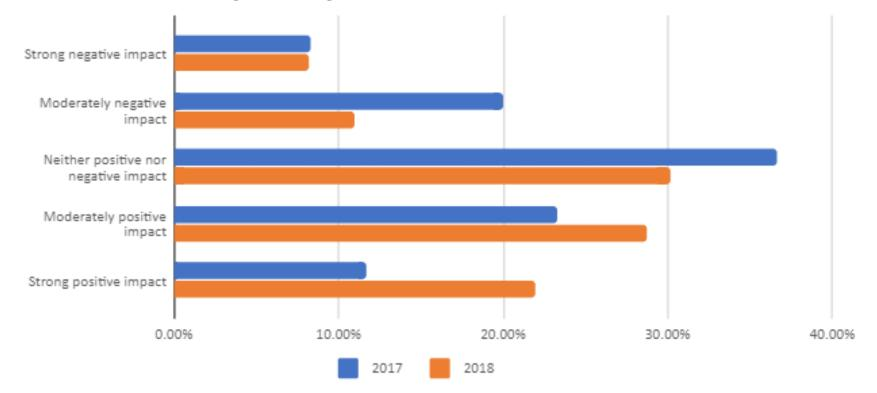
#### In what areas do new employees need to be better prepared?







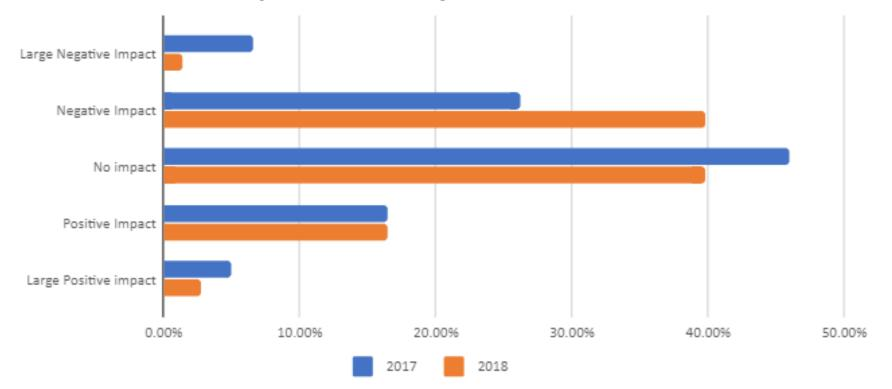
# What impact will Pueblo's transition to 100% sustainable energy have on our community's ability to attract and retain new businesses?







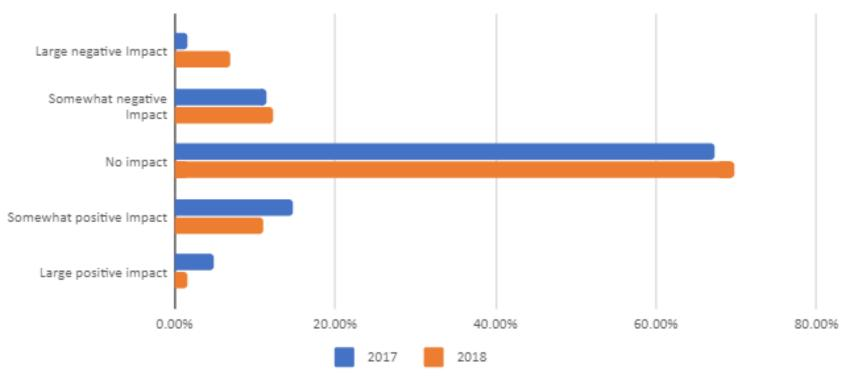
# How does the current state of infrastructure in Pueblo impact the performance of your business?







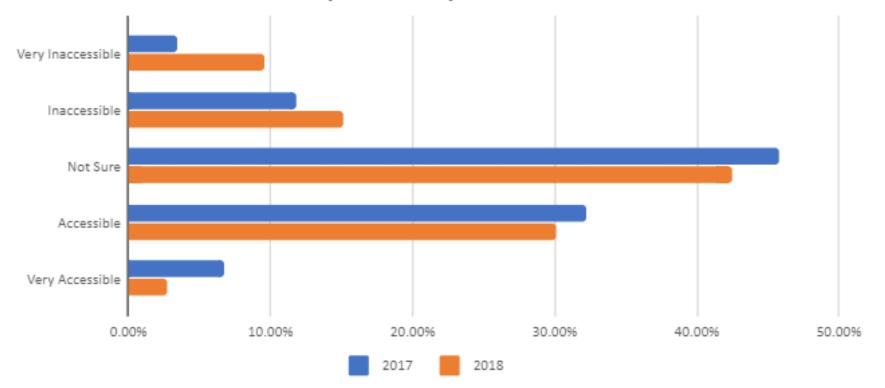
# Does Pueblo's public transit system have an effect on the accessibility of your business by potential customer or employees?







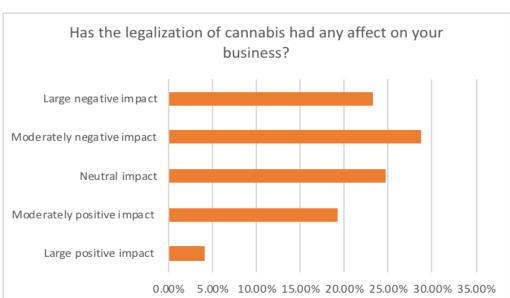
# How accessible are sources of information and services for developing entrepreneurship in Pueblo?

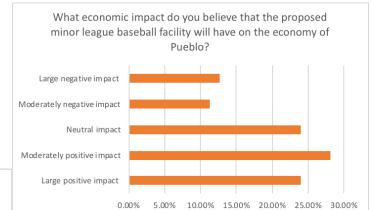


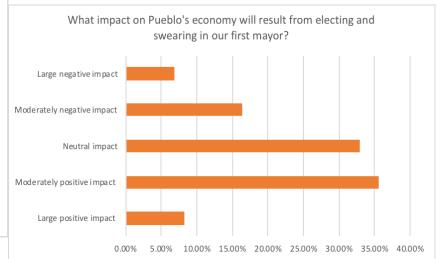




## New 2018 Survey Questions











## Survey Comment Themes

- Roads, transportation
  - Service to PW, north
- K-12 concerns
- Crime, gangs, drugs, homeless
- City master planning vision
- Jobs Manufacturing, high wages
- City functions: application process, approvals, timelines, enforcement, responsiveness
- Invest in tech Fiber
- Consider PEDCO refocus

- More housing needed
- Weak Pueblo self-image, but many are "Pueblo Proud"
- Community needs "beautifying"
- Retain young professionals, more, better training
- More and improved tourism attractions – drive more foot traffic downtown
- Want solutions!





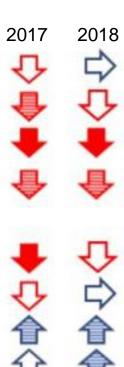
## **Economic Report Card**

#### Jobs/Workforce

Unemployment
Job Growth/Job Creation
Median Per Capita Income
"Quality" of Labor Force



- D60
- o D70
- · PCC
- CSU-Pueblo





Well Above Average



Moderately Above Average



Slightly Above Average



Average



Slightly Below Average



Moderately Below Average



Well Below Average





## Economic Report Card - 2

**Health Care System** 

**Managing Crime** 

**Low Cost of Living** 

Reputation Regional/National

Self Image

Arts/Quality of Life

2017 2018















Well Above Average



Moderately Above Average



Slightly Above Average



Average



Slightly Below Average



Moderately Below Average



Well Below Average





## Recommendations

#### **Budget Issues - Allocation of Resources**

- Technology Fiber, Energy
- Tourism Investment BIG draw
- Homeless issues consider government support reduces medical costs
- Law Enforcement crime, gangs, drugs
- Continue police force investment
- Roads

#### **School Systems**

- Invest in schools
  - o Esp. D 60
- Enhanced workforce training, partnerships
  - Work ethic, attitude, Skill Set
  - K-12, PCC, CSUP, SBDC, Chambers of Commerce, etc. - develop workforce, retain our best

#### **City AND County Management**

- Master planning -
  - More transparency
  - Review processes, adopt "business-friendly" policies & procedures
  - Triple Helix Partnership is <u>absent</u>
    - Business, Government, Higher Ed
    - Higher ed offers more than "training"
  - Strategic Industry Cluster Analysis
    - Current jobs, v. desirable future jobs
    - Diversification more than manufacturing
- Work to create "Pueblo Proud!"
  - Celebrate the good





## **Presentation Concluded**

Comments or questions?

